SECURITY PRODUCTS





Security

A complete line of security products to protect your home and family.

The LARSON® line of security products offer security and curb appeal in one.



Platinum COLLECTION



Guardsman

Platinum Collection

The ultimate in storm door technology with a sleek profile, enhanced security, and effortless installation. Available with a laminated security shield that withstands repeated blows or with the Dominator™ screen.

Guardsman Collection

Heavy-duty steel security doors are built to last and feature welded tubular steel frame with durable hinges and reinforced lock box. Available in six unique styles.

SecurePRO™ Windows

Security windows are built with our Grizzly™ screen. The woven .028 stainless steel wire is secured in a heavy duty aluminum frame. Easy to install over your existing window.

Secure Elegance® Storm Door

Timeless beauty with the strength of engineered glass.







Secure Elegance®

Platinum

Relax, you got this!

No experience necessary to install these doors.

The Platinum Collection Secure
Glass features factory-strengthened
laminated security glass that
withstands repeated blows. The
Dominator™ woven .032 stainless
steel black wire screen has the
strength of more than 1,000 lbs/in











White Linen

Black

Graphite

Pebblestone

Woodland



Easy to install. Tough to break through.

No installation experience necessary with our pre-assembled security doors. Simply add your QuickFit™ handle, place frame on the opening, and secure in minutes.



Factory assembled for effortless installation.
Out of box and on your home in minutes!



Multi-point locking system secures door in three places for ultimate protection.



Sleek built-in hidden closer with Click&Hold™ keeps the door open.





Laminated security glass withstands repeated blows and keeps intruders out



Dominator™ woven .032 stainless steel black wire screen has the strength of more than 1,000 lbs/in

PLATINUM SG 449-04 PLATINUM SCR 450-18

Choose your handle Sold Separately

QuickFit*



Guardsman

The Guardsman Collection features a 3-piece tempered safety glass system, pneumatic closer and wind chain.

Provide your own hardware which enables you to key your prime and security doors alike. Look for hardware with dimensions: 2-3/8" backset, 2-1/8" hole diameter.

Round Tops available in Courtyard and Fullview styles.

Interchangeable insect screen available for seasonal venting. SOLD SEPARATELY.







Welded tubular steel frame for superior strength



Anti-removal vault pin for reinforced protection



Heavy-duty 7" hinges for a secure mount



COURTYARD 92020



GARDEN VIEW 92021



ZIONS 92055



SOHO 92036



MESA 92031



	Courtyard	Garden View	Zions	SoHo	Mesa	Orleans
Sizes	32" x 81" & 36" x 81"					
	Custom Sizes, Custom Lock Box Location					
Options Double Doors, Half Insect Screen						

Folding Security Gate

Sturdy construction. Baked-on finish. Reinforced rivets. Hinged to swing out. Accepts padlocks (not included). Two year finish warranty (covers gate finish).

Width Range	Height
12" to 52"	79"





Secure Elegance® storm door

Aluminum storm security with multi-point locking system. Factory-strengthened laminated engineered glass withstands repeated blows and blocks 99% of UV rays. Durable 1-5/8" thick frame with overlapping edge and double weatherstrip seals out weather. Designer screw covers conceal exterior mounting screws. Two adjustable-speed closers. Screen not available.







Hardware Included

Matching handles inside and out with multi-point locking. Available in Brass, Brushed Nickel and Aged Bronze.

Sizes 32" x 81" & 36" x 81"		
Options	Custom Sizes	
















White Black Brown Sandstone Almond Green Cranberry



SecurePRO™

Window security does not mean a sacrifice in style. SecurePRO features woven stainless steel wire screen. The Grizzly™ screen has the strength of more than 800 lbs/in and is finished in a black UV resistant color. With a heavy-duty aluminum frame.

Meets highest level of SMA 6001-2002 industry impact force standard.



Grizzly woven .028 stainless steel wire screen has the strength of more than 800 lbs/in



Easy to operate and includes emergency release system



Installs over existing window (overlap mount).
Tamper-proof, 1-way installation screws provided

	Width	Height
Single-Hung (L91, L92)	14" to 54"	25-1/2" to 90"
Slider (L61, L62)	25-1/2" to 90"	14" to 54"





L92 Single-Hung with Glass and Grizzly Screen L91 Single-Hung with Grizzly Screen only



L62 Slider with Glass and Grizzly Screen L61 Slider with Grizzly Screen only



Glass & Grizzly Screen



Grizzly Screen



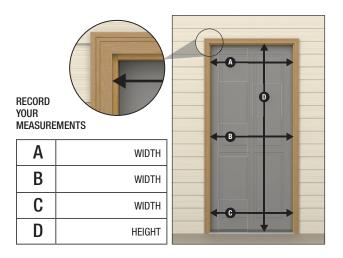
White

Guide to ordering.

Measure your door.

Take three measurements, one across the top, middle and bottom of the door. Take the measurement of the height of the door. Record the narrowest dimension.

STANDARD DOOR SIZES	OPENING WIDTH RANGE	OPENING HEIGHT RANGE
32" width	31-7/8" to 32-3/8"	80" to 81" Platinum & Secure Elegance
36" width	35-7/8" to 36-3/8"	79-3/4" to 81" Guardsman Collection Only






Specify hinge side.

Doors are prehung with hinge-side mounting rail pre-attached to door frame. Indicate left-hinge or right-hinge application when ordering.

How to mount your door.


PLATINUM COLLECTION (Surface Mount)

The rails mount directly to the face of the exterior brickmold and require a 3/4" wide mounting surface.



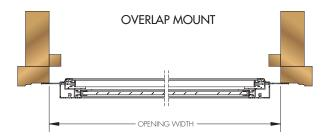
GUARDSMAN COLLECTION (Recess Mount)

The rails mount inside the opening and require a 1" wide by 1" deep mounting surface.



Measure your window opening.

Determine size by measuring your existing window's height and width. Round down to the nearest 1/8".



Having trouble? Visit:

www.larsondoors.com/storm-doors/security-storm-doors

Or visit **LARSONdoors.com** for more information.

a complete line of

SECURITY

doors to protect your home and family





™ Trademark, LARSON Manufacturing Company, Brookings, SD, U.S.A. © 2020 Larson Manufacturing Company. Printed in the U.S.A. LARSON reserves the right to alter or discontinue any model, specification, warranty or price without notice. Door colors shown are approximate: actual color may vary. 0951857 2020